

# Common Mode Filters(SMD) For High-speed Differential Signal Line

**Conformity to RoHS Directive** 

### TCM Series TCM1210H Type

#### **FEATURES**

- TCM1210H is thin-film broad band common-mode filter which developed for high-speed differential signal interface such as HDMI<sup>TM</sup>, S-ATA.
- TCM1210H exercises suppression effect of radiated noise without generating distortion in signal because it realized a broad band of differential mode transmission.
- The differential mode cut-off frequency is 6.0GHz.
   Therefore, it hardly interferes for high-speed differential signal such as HDMI<sup>TM</sup>, S-ATA.

#### **APPLICATIONS**

- EMI countermeasures of interface-HDMI<sup>™</sup> of digital image equipment such as digital TVs, DVD recorders.
- EMI countermeasures of high-speed differential signal interface such as image signal interface S-ATA adopted to personal computers

#### PRODUCT IDENTIFICATION

TCM	1210	Н -	900 -	2P	- T	
(1)	(2)	(3)	(4)	(5)	(6)	(7)

- (1) Series name
- (2) Dimensions L×W
- (3) Product identification number
- (4) Impedance[at 100MHz]  $900: 90\Omega$
- (5) Number of line 2P: 2-line
- (6) Packaging styleT: ø180mm reel taping
- (7) TDK internal code

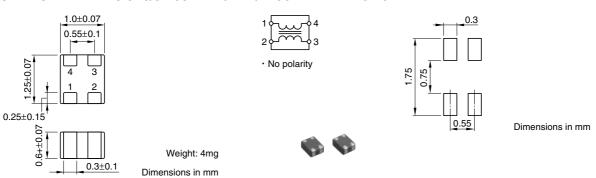
#### **TEMPERATURE RANGE**

Operating	−25 to +85°C

#### **PACKAGING STYLE AND QUANTITIES**

Packaging style	Quantity
Taping	4000 pieces/reel

#### SHAPES AND DIMENSIONS/CIRCUIT DIAGRAM/RECOMMENDED PC BOARD PATTERN



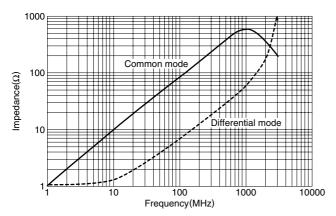
#### **ELECTRICAL CHARACTERISTICS**

Part No.	Common mode impedance $(\Omega)$ [at 100MHz]	Cut-off frequency (GHz)	DC resistance (Ω)max. [1 line]	Rated current Idc (mA)max.	Rated voltage Edc (V)max.	Insulation resistance (MΩ)min.
TCM1210H-900-2P	90±25	6typ.	0.85	100	10	10

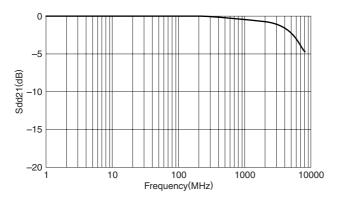
- HDMI™ is trademark of HDMI Licensing, LLC.
- Conformity to RoHS Directive: This means that, in conformity with EU Directive 2002/95/EC, lead, cadmium, mercury, hexavalent chromium, and specific bromine-based flame retardants, PBB and PBDE, have not been used, except for exempted applications.



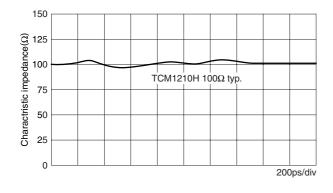
### TYPICAL ELECTRICAL CHARACTERISTICS IMPEDANCE vs. FREQUENCY CHARACTERISTICS



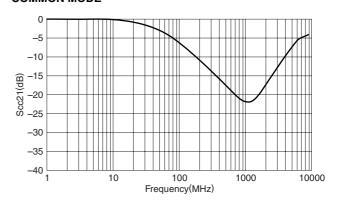
### INSERTION LOSS vs. FREQUENCY CHARACTERISTICS DIFFERENTIAL MODE



## CHARACTERISTIC IMPEDANCE MEASURED ACCORDING TO TDR



#### **COMMON MODE**



<sup>•</sup> All specifications are subject to change without notice.